

DESOTO



2012-2013

Community Health Needs Assessment Final Report



EXECUTIVE SUMMARY

CHNA Background

Baptist Memorial Health Care undertook a comprehensive Community Health Needs Assessment (CHNA) beginning in late 2011. Baptist Memorial Health Care has 14 affiliate hospitals serving 110 counties in Tennessee, Mississippi and Arkansas. The assessment was not only initiated to comply with current requirements set forth in the Affordable Care Act, but to further the health system's commitment to community health improvement. The findings from the assessment will be utilized by Baptist Memorial Health Care to guide various community initiatives and to engage appropriate partners to address the various needs that were identified. Baptist Memorial Health Care is committed to the people it serves and the communities they live in. Through this process, the hospital will be a stronger partner in the community and the health of those in the surrounding neighborhoods will be elevated.

The primary goals of the Community Health Needs Assessment were to:

- Provide baseline measure of key health indicators
- Establish benchmarks and monitor health trends
- Guide community benefit and community health improvement activities
- Provide a platform for collaboration among community groups
- Serve as a resource for individuals and agencies to identify community health needs
- Assist with community benefit requirements as outlined in Section 5007 of the ACA

CHNA Components

A variety of quantitative and qualitative research components were implemented as part of the CHNA. These components included the following:

- Statistical Household Survey
- Secondary Data Profiles
- Key Informant Interviews
- Focus Groups
- Prioritization
- Implementation Plan

Prioritized Community Needs

The findings from the CHNA were reviewed to identify the most vital community health needs. The following community health issues were identified as priority needs:

- Healthy Lifestyle Choices (Prevention & Education, Chronic Disease Prevention)
- Cancer
- Maternal and Women's Health (with a focus on Prenatal Care)
- Mental Health (with a focus on Caregivers and Alzheimer's Disease)

Documentation

A report of the CHNA was made public on the hospital's website in September 2013. An Implementation Strategy of how the hospital will address the identified priorities was developed and will be available on the website.

COMMUNITY HEALTH NEEDS ASSESSMENT OVERVIEW

Hospital Overview

Baptist Memorial Hospital-Desoto in Southaven, Mississippi, serves as a regional health care facility for Northwest Mississippi. For 25 years, Baptist Memorial Hospital-DeSoto has given patients across the Northern half of the state a place to find quality, specialized care. Its colleagues dedicate each day toward raising the standard for clinical excellence, and their hard work has been justified through consistent local and national recognition for quality outcomes.

The hospital sees almost 62,000 patients a year in its Emergency Department, making it the busiest adult hospital in the Northwest Mississippi area. The hospital gives birth to around 2,000 new born babies each year but unfortunately sees a high number of mothers-to-be that have never visited an OBGYN prior to delivery. Oncology services was identified as a need in the hospital's service area about a decade ago and each year, the hospital makes advancements toward bringing specialized cancer services to its community. Baptist Memorial Hospital-DeSoto is home to the only unit in Mississippi dedicated to the care and treatment of its geriatric patients. Its ACE (Acute Care for the Elderly) unit uses NICHE principals to specialize in care for this specific audience.

Since heart disease kills one in four Mississippians each year, almost 40 percent of the hospital's business is associated with cardiac-related illness. Mississippians as a whole rank highest in the country for cardiac risk factors including: high blood pressure, high cholesterol, low physical activity and tobacco use. As a principal health care provider in a state which has the highest obesity rate in the nation, limited availability of primary care physicians, a high rate of preventable hospitalizations due to congestive heart failure and a high rate of deaths from cardiovascular disease each year, Baptist Memorial Hospital-DeSoto has an urgent responsibility and obligation to improve the quality of heart care in North Mississippi through community outreach efforts, advanced technology, new services and strong partnerships with key providers and responders.

Definition of Service Area

Baptist Memorial Hospital-DeSoto serves residents in DeSoto County and the surrounding areas. For the purposes of the CHNA, the hospital focused on its primary service area of DeSoto County, Mississippi. The following zip codes were included in the household study:

38632	38641	38654	38672
38637	38651	38671	38680

CHNA Background

Baptist Memorial Hospital-DeSoto, part of the Baptist Memorial Health Care system, participated in a system-wide comprehensive Community Health Needs Assessment (CHNA) from October 2011 to September 2013. The assessment was conducted in a timeline to comply with requirements set forth in the Affordable Care Act, as well as to further the hospital's commitment to community health and population health management. The findings from the assessment will be utilized by Baptist Memorial Hospital-DeSoto to guide its community benefit initiatives and to engage partners to address the identified health needs.

The purpose of the CHNA was to gather information about local health needs and health behaviors in an effort to ensure hospital community health improvement initiatives and community benefit activities are aligned with community need. The assessment examined a variety of community, household, and health statistics to portray a full picture of the health and social determinants of health in the Baptist Memorial Hospital-DeSoto service area.

The findings from the CHNA were reviewed and health needs were prioritized to develop the hospital's Community Health Implementation Strategy. Baptist Memorial Hospital-DeSoto is committed to the people it serves and the communities they live in. Through this process, the hospital will be a stronger partner in the community and the health of those in the surrounding neighborhoods will be elevated. Healthy communities lead to lower health care costs, robust community partnerships, and an overall enhanced quality of life.

Research Partner

Baptist Memorial Health Care contracted with Holleran, an independent research and consulting firm located in Lancaster, Pennsylvania, to conduct research in support of the CHNA. Holleran has 21 years of experience in conducting public health research and community health assessments. The firm provided the following assistance:

- Collected and interpreted Secondary Data
- Conducted, analyzed, and interpreted data from Household Telephone Survey
- Conducted, analyzed, and interpreted data from Key Informant Interviews
- Conducted Focus Groups with health care consumers
- Facilitated a Prioritization and Implementation Planning Session
- Prepared the Final Report and Implementation Strategy

Research Methodology

The health system undertook an in-depth, comprehensive approach to identifying the needs in the communities it serves. A variety of quantitative and qualitative research components were implemented as part of the CHNA. These components included the following:

A **statistical household survey** was completed with 531 adults from the Baptist Memorial Hospital-DeSoto service area. The survey that was utilized aligns with the Behavioral Risk Factor Surveillance System (BRFSS) questionnaire that is annually conducted nationwide by the Centers for Disease Control and Prevention (CDC) and state health departments. The survey assessed indicators such as general health status, prevention activities (screenings, exercise, etc.), and risky behaviors (alcohol use, etc.). The results were also examined by a variety of demographic indicators such as age, race, ethnicity, and gender.

A number of existing resources were reviewed to fully understand **secondary data** trends. The secondary data that was analyzed included statistics such as mortality rates, cancer statistics, communicable disease data, social determinants of health (poverty, crime, education, etc.), among others. This information was used to supplement the primary data that was collected and flesh out research gaps not addressed in the household survey. The primary sources of the secondary data included the U.S. Census Bureau, state public health agencies, and the County Health Rankings reports. Where available, the local-level data was compared to state and national benchmarks.

Key informant interviews were conducted with 75 professionals and key contacts in the areas surrounding the 14-hospital service areas. Working with leadership from each of the system hospitals, Baptist identified specific individuals to be interviewed and invited them to participate in the study. The survey included a range of individuals, including elected officials, private physicians, health and human services experts, long-term care providers, representatives from the faith community, and educators. The content of the questionnaire focused on perceptions of community needs and strengths across three key domains: Perceived quality of care, key health issues prominent in the community, and quality of life issues.

In November 2012, health care consumers from the hospitals' service areas participated in **focus groups**. The focus groups addressed diabetes and pre-diabetes based on findings from the survey. Discussion topics included health knowledge, self-care behaviors, health care access, communication preferences, and desired support services. A discussion guide, developed in consultation with Baptist Memorial Health Care, was used to prompt discussion and guide the facilitation. Participants were recruited through telephone

calls to households within the service area and through local health and human service organizations. Participants were pre-screened to ensure that they were either diabetic or pre-diabetic. Each session lasted approximately two hours and was facilitated by trained Holleran staff. In exchange for their participation, attendees were given a \$50 cash incentive at the completion of the focus group; dinner was also provided. It is important to note that the focus group results reflect the perceptions of a small sample of community members and may not necessarily represent all community members in the hospital's service area.

Community Representation

Community engagement and feedback were an integral part of the CHNA process. A statistically valid sampling strategy ensured community representation in the household survey. Public health experts, health care professionals, and representatives of underserved populations shared knowledge and expertise about community health issues as part of the key informant interviews. Health care consumers, including medically underserved individuals and chronically-ill patients, were included in the focus groups.

Research Limitations

It should be noted that the availability and time lag of secondary data, as well as the ability to reach all segments of the population via the telephone survey, may present research limitations in the study. Baptist Memorial Health Care sought to mitigate limitations by including representatives of diverse and underserved populations throughout the research components.

Prioritization of Needs

Following the completion of the CHNA research, Baptist Memorial Health Care prioritized community health issues and developed an implementation plan to address prioritized community needs.

Documentation

A report of the CHNA was made public on the hospital's website in September 2013. The Final Report serves as a compilation of the overall key findings of the CHNA. Detailed reports for each individual component were provided separately. An Implementation Strategy of how the hospital will address the identified priorities was developed will be available on the website.

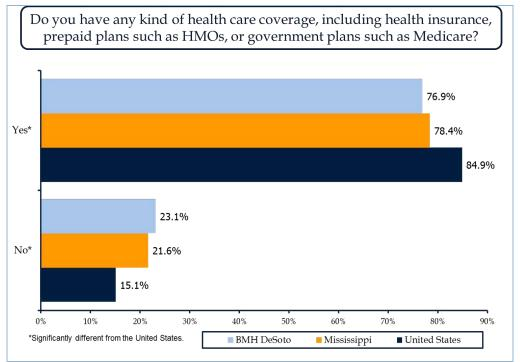
KEY ASSESSMENT FINDINGS

Household Survey Key Findings

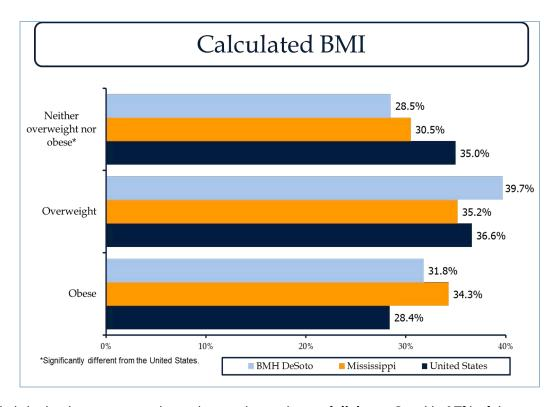
A household survey of the Baptist Memorial Hospital-DeSoto service area included 531 randomly selected adults. The respondents were asked to rate their own health status, to provide information on behaviors and prevention activities, and to report the incidence of a variety of chronic illnesses such as diabetes and cardiovascular disease. When asked to rate their **general health**, 77.4% responded "good," "very good" or "excellent." This is similar to what is seen throughout Mississippi (76.3%), but is below the ratings that are typically seen throughout the U.S. (83.6%). Area residents were also more likely to report days of poor physical health in an average month. Ratings of poor mental health, on the other hand, were equitable to the state and national benchmarks. In general, area females were more likely than the males to report days of poor physical or mental health.

Access to care issues were assessed by asking several survey questions about health insurance coverage, cost as a barrier to seeking care, and whether or not there is a regular source of health care. Approximately 77% of those surveyed reported that they have some form of health insurance. While this is similar to the proportion statewide (78.4%), the national figure for insured adults is 84.9%. The survey identified racial disparities with regard to insurance coverage. Roughly 82% of the White survey respondents had health insurance coverage compared to 54.3% of the African American respondents. The survey also gathered feedback on whether or not the residents in the area have a regular provider for their health care. Eighty-four percent (84.1%) indicated that they have someone they think of as their regular provider. This compares against 79.7% throughout Mississippi and 81.8% for the U.S. average.

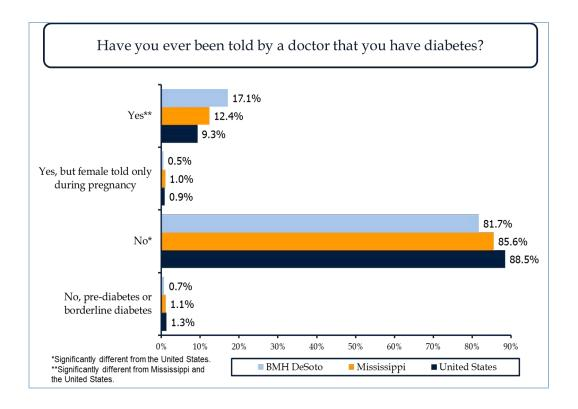
Nearly 18% of area adults had a time in the past year where they needed to see a doctor, but could not because of cost and 75.4% had a regular checkup in the past year. Males and African Americans who live locally are the least likely to have someone they think of as their usual health care provider.

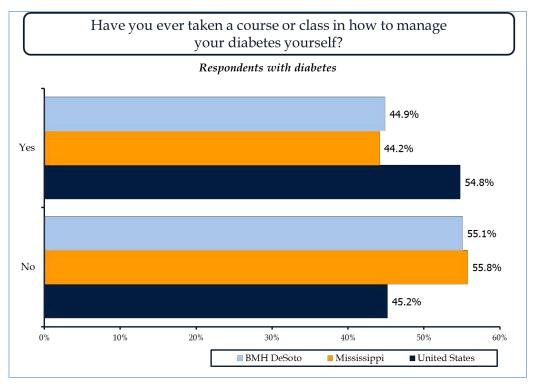


Weight and nutrition was assessed as well. **BMI (Body Mass Index)** was calculated for each survey respondent based on their reported height and weight. As shown in the graph below, approximately 32% of area adults are technically obese. An additional 39.7% are overweight. Area residents are similar to Mississippi in their likelihood of being overweight or obese, but compare less favorably to national statistics. When asked if they exercised in the previous month, 73% indicated they had. This is above the 67% for Mississippi, but fairly similar to the U.S. (75.6%). Despite having 71.5% of overweight or obese adults in the area, only 26.4% of those surveyed indicated that they had been told by a health care provider in the previous two years that they were overweight or obese. When looking at this question by race, however, it reveals that 39.3% of African Americans report being told this by a health care provider. About seven out of 10 report that they eat the recommended servings of fruits and vegetables in a typical day.

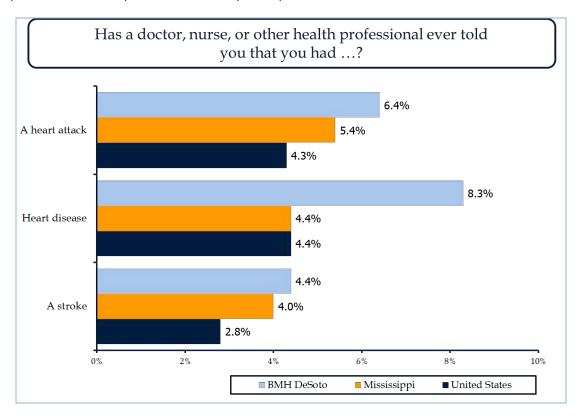


Closely linked to being overweight or obese is the incidence of diabetes. Roughly 17% of the survey respondents reported being told by a doctor that they have diabetes. This exceeds the rate for both Mississippi (12.4%) and the rest of the country (9.3%). When asked about a family history, nearly half (48.9%) indicated that they have a family member with diabetes. Around 39% are insulin dependent and the majority checks their blood sugar and feet daily. Individuals with diabetes were also asked about the extent of any vision problems or retinopathy, ailments often associated with diabetes. Almost 30% of those with diabetes reported that diabetes has affected their eyes, which is higher than the 21.8% statewide and 19.3% nationally. Fewer individuals with diabetes locally reported that they have taken a course or class on how to manage their diabetes compared to the number nationally. Nearly 45% of local individuals with diabetes have taken a class, similar to Mississippi (44.2%), but lower than throughout the U.S. (54.8%). A number of the statistics also report to lower levels of oversight of their diabetes among males locally compared to females. Additionally, when looking at the diabetes questions by race, a higher proportion of African American respondents reported having diabetes (30.5%) compared to the White survey respondents (12.5%). It should also be noted that more adults locally reported that they have had their blood sugar checked in the previous three years. Approximately 65% of residents locally said that they have had their blood sugar levels tested compared to 58.5% of Mississippi adults and 57.7% of adults countrywide.





Cardiovascular disease was assessed through questions about heart attacks, heart disease, and stroke. Residents living in the hospital's service area look fairly similar to adults throughout Mississippi and the U.S. with regard to the percentage who have had a heart attack or stroke. The exception is in the percentage that have angina or coronary heart disease. As detailed in the graph below, 8.3% of area adults have heart disease. This is above Mississippi (4.4%) and above the U.S. (4.4%). Around four out of 10 adults locally indicated that they also have a family history of heart disease.



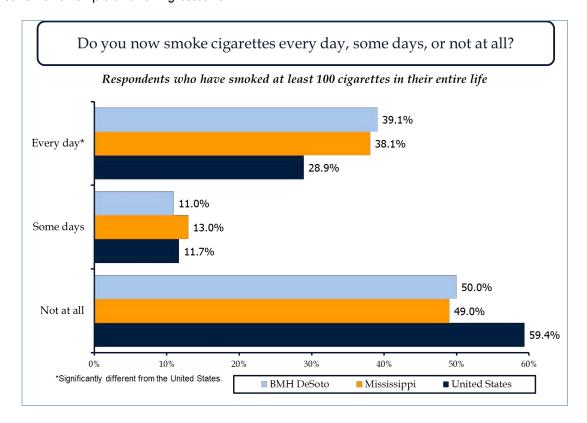
Those surveyed were asked a number of questions regarding **asthma**. Approximately 9% of area adults reported that they have had asthma at some point in their lifetime and within that group, 71.9% still have asthma. Ever being diagnosed with asthma is similar to statewide (11.6%), but lower than nationally (13.5%). African American survey respondents reported a higher percentage of lifetime asthma compared to White survey respondents from the DeSoto service area (14.9% vs. 6.9%).

Roughly 32% of the survey respondents reported **being limited in some way** because of physical, mental or emotional problems. Additionally, 13.9% reported that they have a health problem that requires the use of some form of special equipment (e.g. cane, wheelchair, etc.). While the household survey data was statistically weighted to account for any demographic imbalances, such as age, a higher proportion of older adults in the survey sample may have an impact on the results of these particular questions.

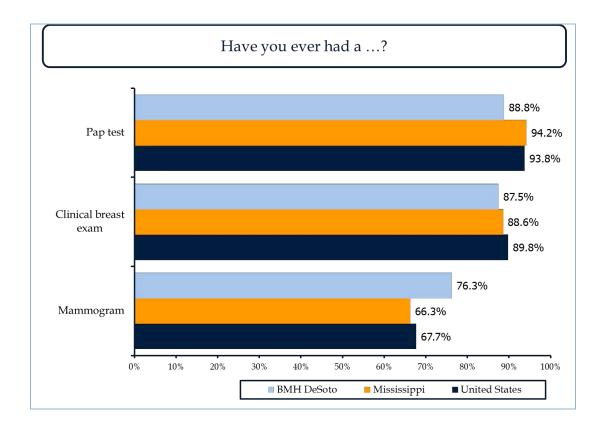
The status of the residents' **oral health** was assessed by asking a question regarding tooth decay and gum disease. Around 49% of those surveyed indicated that they have had at least one tooth removed because of gum disease or tooth decay. This is better than the percentage throughout Mississippi (56.1%), but is similar to what is seen throughout the U.S. (45.5%).

Tobacco use was assessed through questions regarding cigarette smoking and chewing tobacco. Nearly 41% of those surveyed stated that they have smoked at least 100 cigarettes in their lifetime. This is slightly below Mississippi overall (45%), but similar to the U.S. figure (42%). While the area is similar to what is seen nationally in the proportion who have smoked 100 cigarettes, adults locally are more likely to

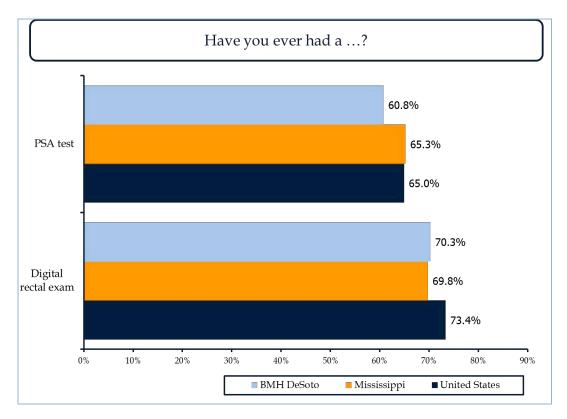
currently be smokers who smoke every day. Local adults look very similar to adults throughout Mississippi with regard to their cigarette smoking, but the rates are well above the U.S. figures. On a positive note, 68.2% of smokers indicated that they have quit smoking for at least one day in the past year, an indication of attempts at smoking cessation.



Female respondents were asked a variety of **women's health** questions. The vast majority of females that were surveyed locally have had a mammogram at some point in their lifetime (76.3%). This is above the percentage throughout Mississippi (66.3%) and the U.S. (67.7%). African American females were much more likely to have had a mammogram than White females (96.4% vs. 64.5%). Rates for clinical breast exams are similar to what is seen statewide and nationally, but the rates for pap tests are lower locally among females. Around 89% of females locally have had a pap test at some point in their lifetime. Throughout Mississippi, the figure is 94.2% and the U.S. percentage is 93.8%. Consistent with what was seen with mammogram screenings, African American females were also more likely to have had a clinical breast exam and a pap test in their lifetime.



Tests for **prostate cancer** include Prostate Specific Antigen (PSA) tests and digital rectal exams. These questions were asked of area males 40 and older. Approximately 61% of the males in this age range have had a PSA test, which is below Mississippi (65.3%) and the U.S. (65%). A larger percentage of males have had a digital rectal exam. Locally, 70.3% of males 40 and older have had this exam compared to 69.8% statewide and 73.4% nationally. When asked if they have ever had prostate cancer, 5.5% of males in this age group indicated that they have. This is comparable to the state and national percentages for prostate cancer.

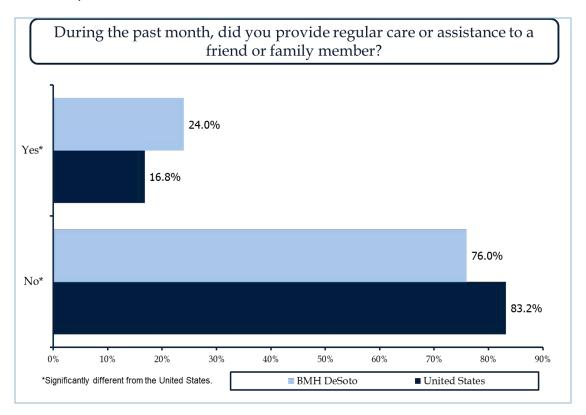


Colorectal cancer screening questions were included in the survey as well. Around 47% of adults 50 and older have had a blood stool test using a home kit, which is above the percentage statewide (34.3%), and above nationally (38.6%). A higher percentage reported having had a colonoscopy or sigmoidoscopy. Around 61% of adults 50 and older have had a sigmoidoscopy or colonoscopy, similar to the 59.5% throughout Mississippi and below the 65.6% throughout the U.S.

About 9% of adults surveyed reported that they have had **cancer** at some point in their lifetime. This is compares to 9.4% nationally. White survey respondents were more likely to report cancer than African American respondents (10.1% vs. 4.8%). The most commonly reported cancers on the survey were breast cancer, non-melanoma skin cancer and prostate cancer. One area of significant difference when compared to the national statistics is in the percentage of females who reported ovarian cancer. Locally, 7.7% reported ovarian cancer compared to 1.9% nationally. Of those who have had cancer, 19.5% are currently receiving treatment for their cancer. On the survey, there were no statistically significant differences between males and females and their likelihood of having cancer.

Arthritis was reported by 30.6% of area adults. This is equitable to the Mississippi (31%) and U.S. (30.3%) figures. Locally, females were more likely to report being diagnosed with some form of arthritis, gout, lupus or fibromyalgia compared to males (38.3% vs. 22.8%).

Caregiving is increasingly an issue throughout the country as the number of older adults continues to grow. Twenty-four percent (24%) of those surveyed reported that they provide regular care or assistance to a friend or family member. This compares to 16.8% nationwide. The largest proportion takes care of someone who is 65 years or older. Locally, males and females were just as likely to provide caregiving to a friend or family member.



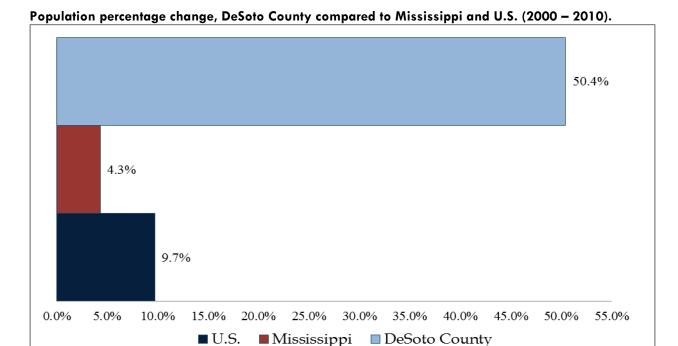
In summary, the household survey results reveal a number of areas of opportunity throughout the hospital's service area. Area adults reported a lower general health status compared to state and national figures. Local statistics are less healthy for obesity, diabetes and stroke. Additional risky behaviors, such as regular cigarette smoking, put area adults at increased risk for poorer health outcomes. Women's health screenings for the area also reveal lower rates for pap tests locally.

The household survey results were correlated with secondary data statistics and the qualitative research to determine key community health needs across all research components.

Secondary Data Key Findings

A number of data points were gathered to lend insight into the demographics, quality of life, and morbidity and mortality figures for DeSoto County, Mississippi. A summary of the key findings is outlined below. All county data points were compared to state and national benchmarks and were evaluated as being more favorable or unfavorable to these comparisons.

The **demographics** of an area, as well as demographic shifts, can have a dramatic impact on the health care system. DeSoto County saw a dramatic increase in its population between 2000 and 2010. The countywide population increased 50.4% during this time while statewide and nationally saw lesser rates of growth. The growth of the population has led to a younger demographic compared to Mississippi and the U.S. overall. Almost 24% of DeSoto County residents are 0-14 years old compared to 21% statewide and 19.8% nationally. Conversely, the proportion of older adults (65+) is smaller in the county when compared to the state and national proportions. DeSoto County is primarily White (72.2%) with an additional 21.9% considered African American. Five percent identify as Hispanic/Latino residents. The vast majority of county residents (94.1%) speak only English in their homes.



Household statistics show that most housing units in the county are occupied (93.7%) with roughly 6% of vacant housing units. These statistics are much better than statewide and nationally for housing. The majority of homes (75.9%) are family households and there are fewer older adults 65 and older who are living alone. The divorce rate, however, is slightly higher in the county. A little more than 12% of individuals are divorced in DeSoto County compared to 11.7% for Mississippi and 10.7% of individuals nationwide. The home values in DeSoto County are higher than throughout Mississippi, but lower than the national average. The countywide median home values are \$154,700 compared to \$99,800 for Mississippi and \$187,500 nationally.

Households by Occupancy, Type, and Value (2010)

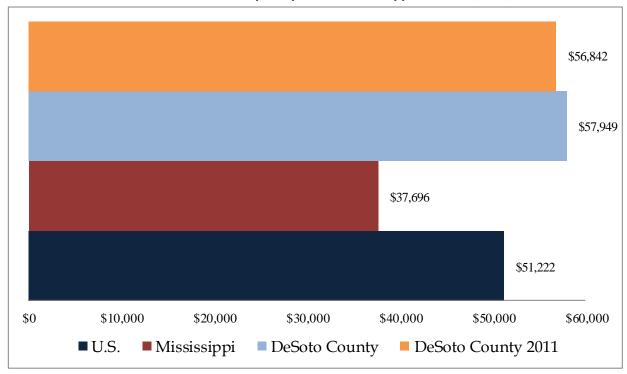
		U.S.		Mississippi		DeSoto County	
Occupancya		n	%	n	%	n	%
Total housing units	13	1,704,730	100.0	1,274,719	100	61,634	100.0
Occupied housing units	11	6,716,292	88.6	1,115,768	87.5	57,748	93.7
Vacant housing units	1.	4,988,438	11.4	158,951	12.5	3,886	6.3
Household Type ^a		n	%	n	%	n	%
Total households	11	6,716,292	100	1,115,768	100	57,748	100.0
Family households	7	7,538,296	66.4	770,266	69.0	43,830	75.9
Male householder, no wife present	5	,777,570	5.0	57,661	5.2	3,016	5.2
Female householder, no husband present	1.	5,250,349	13.1	205,972	18.5	8,693	15.1
Husband-wife families	5	6,510,377	48.4	506,633	45.4	32,121	55.6
Nonfamily households	3	9,1 <i>77</i> ,996	33.6	345,502	31.0	13,918	24.1
Male, 65 yrs. & over	3	,171,724	2.7	30,324	2.7	911	1.6
Female, 65 yrs. & over	7	,823,965	6.7	75,845	6.8	2,642	4.6
Value for Owner-Occupied Units	,	n	%	n	%	n	%
Median value (dollars)	187,500		99,800		154,700		

Sources: U.S. Census Bureau, 2010; U.S. Census Bureau, 2008-2010 ACS 3yr estimates

Income levels in DeSoto County also paint a favorable picture. The median household income in the area is roughly \$57,000. This is \$20,000 above the statewide median income and \$6,000 above the U.S. median. The median family income in the county (\$63,470) is more similar to the national figure (\$62,112), but remains higher than Mississippi's family income (\$46,746). Countywide, poverty rates are lower than state and national figures.

^a Data is based on U.S. Census Bureau, 2010; ^b Data is based on U.S. Census Bureau, 2008-2010 ACS 3-year estimates





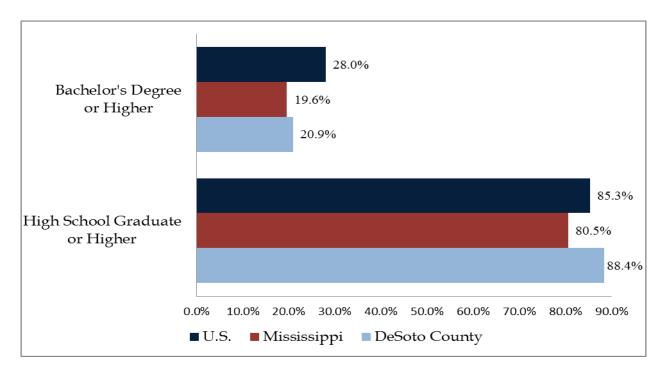
Poverty Status of Families and People in the Past 12 Months (2010)

	U.S.	Mississippi	DeSoto County
All families	10.5%	17.2%	7.8%
With related children under 18 yrs.	16.5%	25.9%	11.4%
With related children under 5 yrs. only	17.9%	27.0%	7.3%
Married couple families	5.1%	7.1%	3.1%
Families with female householder, no husband present	29.2%	41.7%	23.3%
All people	14.4%	21.8%	10.2%
Under 18 years	20.1%	31.6%	16.4%
18 years and over	12.5%	18.4%	7.8%
65 years and over	9.4%	14.7%	5.6%

Source: U.S. Census Bureau, 2008-2010 ACS 3-year estimates

Around seven out of 10 county residents who are 16 years of age and older are in the labor force, above the 59.6% for Mississippi and 65.1% nationwide. Likely related to this statistic is the percentage of residents who have health insurance. Around 15% are uninsured in the county, which is similar to the U.S., but lower than Mississippi (17.7%). Around twenty percent (20.9%) of county residents have a bachelor's degree or higher compared to 19.6% statewide and 28.0% nationally.

Educational attainment percentages for population 25 years and over, DeSoto County compared to Mississippi and the U.S. (2010).



The overall age-adjusted **mortality rate** for DeSoto County is 8.8 per 1,000 population. This is lower than Mississippi, but is higher than the U.S. rate. This holds true for both Whites and African Americans living in the county. With regard to the leading causes of death, such as heart disease and stroke, the county has a rate lower than statewide and the U.S. as whole.

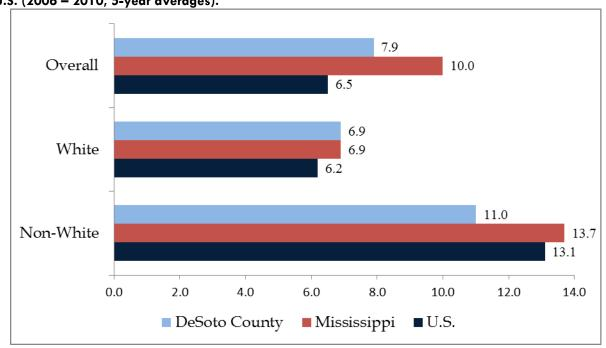
Mortality, All Ages by Race (2010)a

	U.S.	Mississippi	DeSoto County
Age-Adjusted Rate	7.5	9.6	8.8
White	7.4	9.3	8.9
African American	9.0	10.7	9.4

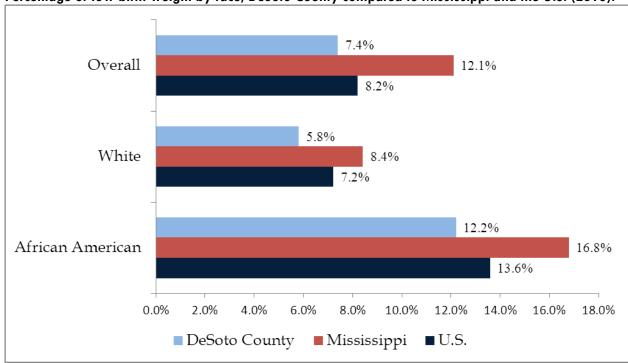
Sources: Mississippi Department of Health, 2010; Center for Disease Control and Prevention, 2010 a Rates per 1,000 population

The county's **infant mortality rate** is also lower than the state rate, but above the U.S. White infants in the county have a similar mortality rate to Mississippi as a whole, but the non-white infants have a much lower mortality rate than what is seen throughout the state and country. When looking at the percentage of newborns that are born at a low birth-weight, DeSoto County compares favorably to Mississippi and the U.S. Roughly 7% of area infants are born with a low-weight status, below Mississippi (12.1%) and the U.S. (8.2%). This holds true regardless of the race of the infant. Interestingly, fewer expecting mothers in the county receive prenatal care in the first trimester. When looking at expecting mothers in the county who are White, 72.3% receive prenatal care in the first trimester compared to 87.4% statewide and 88.1% nationally. The same pattern exists with African American expecting mothers. Around 68% of this demographic group received first-trimester prenatal care compared to 77.6% in Mississippi and 76.1% nationally.

Infant mortality rates by race per 1,000 population, DeSoto County compared to Mississippi and the U.S. (2006 – 2010, 5-year averages).







Prenatal Care in First Trimester by Race (2010)

	U.S	U.S°		Mississippi		DeSoto County	
	Number	%	Number	%	Number	%	
White	1,729,684	88.1	18,973	87.4	1,081	72.3	
African American	319,812	<i>7</i> 6.1	13,571	<i>7</i> 7.6	340	67.7	

Sources: Mississippi Department of Health, 2010

Centers for Disease Control and Prevention, 2006

Overall **cancer** incidence rates within DeSoto County are lower than what is seen statewide and nationally. The cancer incidence rate is 419.4 per 100,000 individuals, which is below Mississippi (503.9) and the U.S. (464.4). The one exception to this is the incidence of lung cancer. The local incidence rate is 83.2, which is above the 79.0 for the state and 62.0 for the country. The cancer mortality rates, however, provide a different perspective on cancer locally. The mortality rate for all cancers in DeSoto County is lower than Mississippi, but higher than the U.S. So, while there are fewer cases of cancer locally, the likelihood of dying from cancer is somewhat higher than what is typically seen nationally. The exception is prostate cancer. The incidence rate for prostate cancer is lower in the county, as is the mortality rate when compared to the U.S. and Mississippi.

Cancer Incidence by Site and Gender (2005 - 2009)a

	U.S.b	Mississippi	DeSoto County
Breast (Female only)	124.0	141.3	121.3
Colorectal	47.2	52.2	49.8
Male	55.0	61.0	43.7
Female	41.0	45.5	54.5
Lung and bronchus	62.0	79.0	83.2
Male	75.2	110.9	105.2
Female	52.3	56.1	65.3
Prostate (Male only)	156.0	157.4	97.6
All Sites	464.4	503.9	419.4
Male	541.0	604.8	447.3
Female	411.6	434.9	399.0

Sources: Mississippi Department of Health, 2005 – 2009; National Cancer Institute, 2004 - 2008

a Statistics based on 2006 data

^a Age-adjusted incidence rates per 100,000 population; ^b Rates based on 2004 – 2008 estimates

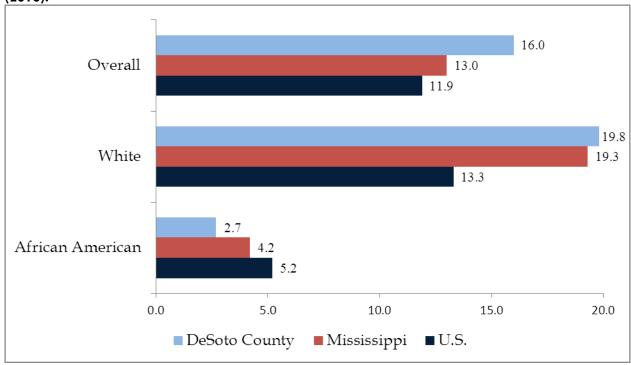
Cancer Mortality by Site and Gender (2010)a

	U.S.b	Mississippi	DeSoto County
Breast (Female only)	22.5	25.0	27.6
Colorectal	16.4	20.4	24.9
Male	19.7	23.6	26.9
Female	13.8	18.0	23.0
Trachea, bronchus, and lung	49.6°	62.0	60.3
Male	64.0c	89.5	80.5
Female	39.0°	41.4	45.9
Prostate	22.8	29.8	16.4
All Sites	175.8	201.1	195.6
Male	215.7	258.2	226.6
Female	148.4	162.5	173.4

Sources: Mississippi Department of Health, 2010; National Cancer Institute, 2008

Mental health is often assessed through an area's suicide rate. In DeSoto County, the suicide rate exceeds both the rate seen throughout the U.S. and Mississippi. In DeSoto County, the suicide rate is 16.0 versus 13.0 for Mississippi and 11.9 for the U.S. The suicide rate among Whites is significantly elevated above nationally while the rate among African Americans is lower.

Suicide rates by race per 100,000 population, DeSoto County compared to Mississippi and the U.S. (2010).

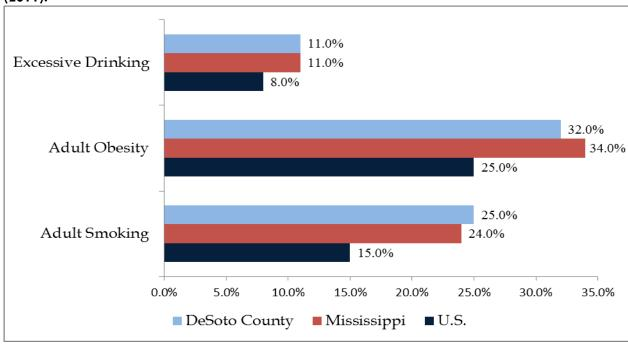


^a Age-adjusted rates per 100,000 ^b Rates based on 2008 data

^c Data includes rates for lung and bronchus cancer mortality only

Health risk factors such as smoking, excessive drinking and an unhealthy weight are all related to poorer health outcomes. Unfortunately in DeSoto County, all of these indicators are more prevalent than throughout the U.S. For the most part, however, DeSoto County residents are very similar to their peers throughout the state in their likelihood of being obese and their propensity to drink alcohol and smoke cigarettes. Eleven-percent (11%) of area adults drink excessively, 32% are technically obese and 25% smoke cigarettes on a regular basis. Again, these are all above what is seen throughout the U.S.

Health behavior status percentages, DeSoto County compared to Mississippi and the U.S. benchmark (2011).



In closing, the secondary data depicts strengths as well as opportunities in DeSoto County. DeSoto County appears to be a growing, vibrant community with a generally younger demographic who is educated, insured, and able to afford nicer homes. Similarly, the county residents are dying at a slower rate than statewide and nationally, and are less likely to have cancer in their lifetime. On the negative side, certain cancers have a higher mortality rate. Specifically, lung cancer is higher in the area for both incidence and mortality. Suicide rates are higher in the county, as are risky behaviors such as excessive drinking and smoking.

The secondary data were correlated with household survey findings and the qualitative research to determine key community health needs across all research components.

Key Informant Interviews Key Findings

The key informant surveys gathered feedback on issues such as the overall quality of health care in the area, prominent health issues and barriers, and perceived quality of life. The initial section of the survey evaluated the quality of care, which included accessibility and availability of services such as primary care, dental care, and bilingual care. As detailed below, the area professionals were least likely to agree that there are a sufficient number of bilingual providers in the community.

On a scale of 1 (strongly disagree) through 5 (strongly agree), please rate each of the following statements:

Factor	Mean Response
The majority of residents in the community are able to access a primary care provider.	3.5
The majority of residents in the community are able to access a dentist when needed.	3.5
The majority of residents in the community are able to access a medical specialist.	3.2
There are a sufficient number of providers accepting Medicaid or other forms of medical assistance.	3.2
Transportation for medical appointments is available to the majority of residents.	3.0
There are a sufficient number of bilingual providers in the community.	2.2

Transportation for medical appointments garnered the second-lowest average rating (3.0) and the availability of medical specialists and the number of providers accepting Medicaid or other forms of medical assistance obtained ratings averaging 3.2 on the five-point scale. While overall, access to primary care and dental care were rated the highest, other comments throughout the survey suggest that significant barriers exist. The survey asked respondents what health care

services were currently not provided in the community and medical specialists were noted by the majority. Specifically, mental and behavioral health specialists were listed along with endocrinologists, dieticians, dentists, cardiologists, and pediatricians.

When asked to select the three most significant health issues in the community, obesity, diabetes, and heart disease were selected the most often. Other common mentions included heart disease, cancer, and substance abuse.

"We have a lot of primary care physicians, but many of them do not accept Medicaid. As for a safety net, we have some private Federally Qualified Health Centers, but those in between-such as the working poor-are caught in the middle and do not have enough places to go."

What do you perceive as the three most significant (most severe or most serious) health issues in the community?

	Number of	Percent of
Factor	Mentions	Respondents (%)
Obesity	43	57.3
Diabetes	40	53.3
Heart Disease	32	42.7
Cancer	19	25.3
Substance Abuse	10	13.3

The questionnaire was not limited to the clinical aspects of community health, but also solicited feedback on several quality of life factors, including the availability of recreational activities, neighborhood safety, air and water quality, and job opportunities. A 1-5 scale (1=very poor; 5=excellent) was used to gather feedback on these aspects. The quality of the air and water was rated the highest in the communities, followed by road/traffic conditions, the availability of recreational activities, and the schools/education. The lowest ratings were given for job opportunities (3.1 average) and neighborhood safety (3.3 average).

Lack of insurance and inability to pay for health care services or prevention were seen as the most significant barriers that keep people in the community from accessing care when they need it. Cost was a

factor not only in affording health insurance, but in covering co-pays and prescription medication. Low-income seniors were specifically mentioned as having greater barriers as well as members of racial minority groups such as the African American, Hispanic/Latino, and Asian communities. Transportation was also seen as a significant barrier. The need for mobile health vans or buses was mentioned a number of times as a potential remedy to transportation barriers. Another common theme was that the average consumer does not understand how to effectively navigate the health care system. There is a lack of awareness of what is available and a perception of limited health literacy across a number of area residents.

"Hospitals need to focus on preventive care instead of sick care."

While the survey was aimed at identifying gaps in services and community needs, it was also important to identify existing assets and strengths in the community. Area hospitals were noted as assets in the community as well as area clinics which provide services for the uninsured and under-insured. Public health agencies and not-for-profit community organizations were also praised for their outreach efforts.

Prevention and education were seen as the two greatest opportunities for achieving optimal health and well-being. Most key informants suggested continued or increased community outreach regarding healthy lifestyle choices, nutrition, exercise, and chronic disease management. Opportunities to partner with community and faith-based organizations were acknowledged. Several respondents also noted the opportunity for policy change. Specifically, suggestions were made to consider land use and local regulations and make healthy foods more available. A number of mentions were made to focus on the children and youth in the community. Outreach through schools and churches were seen as worthwhile so that behavior change can potentially continue into adulthood.

In conclusion, more than half of the respondents listed the health care system as the greatest community asset. Many specifically listed Baptist Memorial Hospitals and acknowledged their high quality of care

and community commitment. The quality of life in the communities was also seen a strength. Respondents indicated a strong sense of community and respect of community leadership. These strengths should be utilized to address the community needs identified. Specific needs that were apparent throughout the feedback include barriers to health care for low-income and minority groups, increased need for health literacy, and a focus on prevention and healthy living.

The Key Informant Survey results were correlated with the household study, secondary data statistics, and focus groups findings to determine key community health needs across all research components.

Focus Groups Key Findings

The focus groups addressed diabetes and pre-diabetes, including questions about health literacy, self-care, health care access, and awareness of services. The summary is broken out by feedback about self-

"I've seen family members suffer from it. My grandmother lost her sight and her legs. I'm prediabetic now, and I feel resigned that I will get diabetes." care and disease management, followed by access to care issues, and health education and communication.

Knowledge of diabetes and self-care management

The focus groups began with a discussion about the participants' knowledge of diabetes. The group was asked what having diabetes meant to them. While the feedback varied somewhat, much of the discussion was about how diabetes has limited their life. According to one participant, having diabetes is a "huge hassle." Another said that it means "watching everything." Other participants commented that having diabetes affects your quality of life. "I can't do everything I want anymore," said one participant. Several participants talked about having to make significant changes to their lifestyle because of diabetes. One participant commented, "You need to

change your whole lifestyle. If you don't maintain a regime, it just isn't going to work." Another stated that "Diabetes is like an addiction and you have to take it one day at a time." Participants discussed having to change their eating habits. One said, "You can't enjoy foods you grew up with."

The participants also spoke of physical complications such as foot problems and deteriorating vision. One participant commented, "I have neuropathy in my feet. When you feel that tingling and burning in your feet, that's your nerve endings dying. Once you've lost it, it's gone." A few participants had to have toes, feet, and even legs amputated due to complications from their diabetes. Several participants discussed vision problems and fear of diabetes causing damage to their eyes. One participant shared, "I worry more about my eyes than anything else." Others explained that having diabetes "means you could go blind." Another participant commented, "I have diabetic retinopathy. I am legally blind." Others explained that having diabetes puts them at risk for other health complications such as heart problems/heart failure and kidney problems/kidney failure.

In addition to physical complications, participants explained that diabetes also has psychological effects. One participant commented that "Having diabetes takes a toll on you – mentally and physically." Several participants complained of being tired or sluggish and having difficulty sleeping. Some felt that diabetes and depression seemed to go hand in hand and that dealing with fear, stress, and mood changes complicated their disease management. One participant shared, "The first few weeks after I was diagnosed, I didn't want to do anything. I just sat in my chair and watched TV." Another stated, "I just want to have a normal life again. Sometimes it makes you depressed."

When asked how they believe they got diabetes or became pre-diabetic, many spoke of a genetic link where parents and/or grandparents had diabetes. One participant said, "My mother had diabetes and her mother had diabetes. I figured I would get it someday, too." Another commented, "I have aunts and uncles who lost all their limbs to diabetes." While factors such as nutrition and obesity were mentioned as risks by some, there was a sentiment of helplessness due to the hereditary link. Several did point to poor eating habits and lack of exercise as factors that increased the risk of getting diabetes. One participant said, "Anybody who lives in this world, if you don't eat right, you can get it." Others commented that being overweight is what led to their diabetes. In addition, participants mentioned a number of other potential causes to their diabetes including stress, fatigue/sleep deprivation, thyroid problems, steroids, other diseases, caffeine, drinking, smoking, vaccines, and exposure to chemicals/environmental pollutants.

When asked what they do on a daily basis to care for their diabetes, participants emphasized the importance of checking their blood sugar/glucose. One participant stated, "The first thing I do when I get up is do a glucose test." Another explained, "You have to get up, take your medications, check your sugar, then I take my shot, then I eat, then wait two hours and check it again. It has to be a routine. If it's not a routine, you'll forget and you won't do it. It's a regiment." Most checked their blood one to three times a day. "I'm supposed to test twice a day, but I only do it once," admitted one participant. Another said they check their glucose every four hours. One participant complained that constantly having to poke her fingers made them sore and sensitive.

Participants also discussed having to take medications. Some were taking pills to control their diabetes while others took insulin shots. Some participants expressed fear and apprehension about the prospect of having to switch from pills to injections to control their diabetes. "I don't want the needle. Thinking of that makes me sick," said one participant. Participants talked about planning and monitoring their diet in order to control their diabetes. One participant stated, "I have to think about it all the time. Do I have time to eat small meals? Will I have access to healthy choices or do I need to bring food with me?" While another said, "I spend a lot of time thinking about what I am going to eat."

Routine exercise is also an important part of diabetes management. Many participants were trying to get regular exercise in a variety of ways including walking/running, biking, swimming, yoga, dancing, and group exercise classes. One participant shared, "Exercise, along with watching my diet



helps. I walk at least 10 minutes at a pretty good clip, best I can. I do that two to three times a week. I don't do it every day." One older woman stated that she walks almost every day to manage her diabetes. Another stated, "I started doing yoga three years ago. I go three days a week. I lost weight and feel more connected with my body." Some members of the group admitted that they did not get enough exercise, if any. Some had difficulty finding the time or motivation while others had physical complications that made it difficult for them to exercise.

When asked what barriers people face when trying to take care of their diabetes, participants suggested a number of challenges. Specifically, they mentioned the following common challenges to eating healthy and exercising regularly:

- Cost
- Motivation/Effort
- Time/Convenience
- Education/Knowledge

Several participants indicated that cost is a barrier. They explained that healthy foods like fresh fruits and vegetables can be expensive, and unhealthy food is often cheaper. Participants mentioned that there are some local Farmer's Markets that increase access to fresh produce, but not everyone can afford to buy it. One woman stated, "A lot of people don't know how to cook healthy foods that are affordable." A participant shared that his family relies on food stamps and food pantries for food and that their options are often limited. Another participant commented, "It's cheaper and easier to go to the dollar menu at McDonald's than to buy food and cook it."

Participants also discussed time as a major barrier to proper diabetes management. One participant commented, "I'm supposed to eat six small meals a day, but I can't do that. I work full-time. Who has the time?" Several participants explained that travel can be difficult because it changes their regular routine

and can sometimes limit the control they have over their food choices. One participant says when she travels she has to remember to take measuring cups, a food scale, food, and medications. There were also discussions about having difficulty breaking old unhealthy habits. One participant said, "You gotta wanna quit, before you can quit. I drank a fifth of whiskey Friday, Saturday, and Sunday night. I stopped all that after I was diagnosed, but changing my diet was the hardest."

Attendees discussed how attitudes and behaviors related to food are often established at a young age. They grew up eating certain foods, and now they need to change their eating habits. Several participants explained that they were raised to eat everything on their plate and not waste food. Learning proper portion control has been challenging for some participants. Many participants mentioned that family and friends can be barriers to maintaining healthy habits. They explained that it is hard when you are the only one in the family that has diabetes. Most have family that do not understand or support their diet.

When asked what kinds of things were helpful to participants when they tried to be physically fit and eat healthier, the participants mentioned the following supports:

- Making health a priority
- Creating a plan and establishing goals
- Cooking simply
- Cutting out soda and junk food
- Trying to be a role model for children/family
- Making a commitment to having family dinner
- Having a buddy/mentor to help with motivation
- Group/team-based physical activity like walking clubs
- Finding a type of exercise you enjoy doing make it fun

Access to Health Care

When asked how often they need to see a doctor for their pre-diabetes/diabetes care, most stated that they see the doctor every three months or as needed depending on their recent A1C tests. Some go every month. One participant explained, "My last test was high, and they read me the riot act. I have to go back every month now and I'm working on keeping my levels down." A few only go twice a year. Usually they need to see the doctor to check their A1C and get a new prescription for their medication. Some indicated that their appointments only last 10 minutes while others last 30-40 minutes. Some participants felt that every three months was often enough, while a few said they would go more frequently if it was more affordable.

Some indicated that doctors did foot checks as a routine part of the check-up, but many others did not get foot checks from their doctor. The majority of participants said diet and exercise were rarely mentioned at the ongoing appointments. In most cases, participants received literature at diagnosis and there was little follow up regarding behavior. Some were referred to classes and support programs, but many others weren't. There was clearly a lot of variation in their experiences with their doctors. When asked where they usually seek health care, the majority of participants indicated a primary care/family doctor or practice for their diabetes care. In addition, many see an endocrinologist and an eye doctor for diabetes care.

Participants were asked about barriers to accessing health care services in the community. Several participants indicated that they or someone they know have had difficulty obtaining health care services. The groups discussed how the economic downturn has further complicated access to health care. A few participants were newly unemployed and struggling to manage their disease after losing health care coverage. Participants indicated that lack of insurance coverage and inability to pay were major barriers to accessing health care services in the community.

When asked where uninsured and underinsured individuals go for health care, participants indicated that uninsured residents often utilize the Emergency Department for primary health care because the Emergency Department will not turn them away if they do not have insurance. Others forgo care. Co-pays, deductibles, and prescription costs also present challenges in accessing health care. One participant commented, "I don't have any money to pay the co-pay." Some participants shared information about prescription discount cards and prescription assistance programs through pharmaceutical companies, but most were unaware of these resources. Several participants mentioned that testing strips are expensive and that supplies are not always covered by insurance. Several participants expressed frustration that their insurance does not adequately cover specialty services related to their diabetes such as podiatrists, endocrinologists, optometrists, nutritionists, dieticians, and exercise physiologists. Even some participants with comprehensive insurance had difficulty accessing specialists because there were usually four to six month waiting lists for endocrinologists.


When asked whether there are services or resources needed to support diabetes management, participants had a number of suggestions.

- Financial Assistance
- Food Assistance
- Transportation Assistance
- Patient Navigation Services
- Information & Referral Resources
- Prescription Assistance Programs
- Discounted Medical Supplies
- Oral Health Services
- Nutrition Counseling & Nutrition Programs
- Health Coaches

- Optometrists
- Endocrinologists
- Podiatry Services/Foot Care
- Physician Education/Training on Diabetes
- Exercise Physiologists
- Exercise Programs including walking programs and aquatic programs
- Chronic Disease Management Programs/Workshops
- Support Groups

Health Education and Communication

The groups discussed where they received health information, what education options were currently available, and what they would like to see to assist them in managing their diabetes. When asked where participants generally get health information, most said they had received written literature (brochures/pamphlets) from their health provider when they were first diagnosed. While most considered their physician as a source of information, some physicians were viewed as more knowledgeable than others. Several participants commented that they received a lot of valuable information from their insurance provider. In addition, participants indicated that they get information from newspapers, magazines, hospital newsletters, insurance mailers, flyers, brochures, church bulletins, and church leaders. The school systems, libraries, the health department, and community agencies were also mentioned as resources for information. In some cases, they learn about programs and services through word of mouth from friends, family, and neighbors. Several participants indicated that they also get health information online and through television programs like Dr. Oz. Participants also suggested that they are becoming increasingly reliant on the internet for information and suggested that easily accessible websites and social



Participants indicated that they would appreciate a short informational video/DVD explaining diabetes and diabetes management in addition to written information. Several participants suggested that a monthly newsletter with healthy recipes and health tips about diabetes management would be a great way to connect to diabetes patients and encourage them to maintain healthy habits. Some would prefer this in an e-newsletter format while others still like to receive hard copies in the mail. In addition, participants also felt it would be helpful to speak to a nurse practitioner, physician's assistant, health educator, or nutritionist after being

diagnosed. Some participants did receive diabetes nutritional

education at the onset of diabetes, but then never had

another opportunity to ask additional questions.

media were great tools to share information.

Participants who had attended diabetes management workshops felt they received the most valuable information through those programs. The majority of participants felt that group workshops were effective ways to disseminate information and many wished they had been referred to available programs. Several participants were interested in support groups. They felt there was a lot to learn from each

other and were encouraged to see that they were not alone in their struggles.

Overall, focus group participants had common experiences and concerns across the geographic areas. Individuals living closer to larger population centers were more likely to have access to supportive services, programs, and resources to assist them in their diabetes management. Participants emphasized the need to improve communication and awareness about existing services.

Based on the feedback from the focus group participants, several themes appeared as areas of opportunity.

- Lack of awareness/knowledge about Diabetes, Diabetes prevention and Diabetes management
- Lack of access to affordable health care for people with diabetes including specialty services (podiatry, optometry, endocrinology, dental health)
- Need for assistance with prescription, medical supplies, and healthy food
- Lack of community awareness of available programs and resources
- Need for collaborative provider network with efficient referral system
- Need for health education programs including nutrition, exercise, diabetes management

Need for supportive services such as support groups and health coaches

The Focus Group results were correlated with the household study, secondary data statistics, and key informant interview findings to determine key community health needs across all research components.

CONCLUSIONS

The four research components reveal a number of overlapping health issues for residents living in the Baptist Memorial Hospital-DeSoto service area. The following list outlines the key needs that were identified.

- Alcohol consumption: Key informants pointed to concerns about substance abuse among residents. The household survey did not dig deeper into addiction issues, but the secondary data profile revealed that significantly more adults in DeSoto engage in excessive drinking. Often co-occurring with alcohol use is a mental health issue such as depression. County statistics reveal that the suicide rate in DeSoto County is higher than elsewhere.
- Cancer (lung): Cancer incidence and mortality data yield higher lung cancer rates than statewide and nationally. The household survey and secondary data also identify that there are more adults throughout the county who smoke cigarettes regularly.
- Diabetes: Related to obesity, as well as a number of other chronic illnesses, is the incidence rate of diabetes. There are more individuals in the hospital's service area who have been diagnosed with diabetes when compared against Mississippi and the U.S. overall. For DeSoto County, the rate of diabetes is greater among African American residents than White county residents. Focus group participants elaborated on their experiences with diabetes and difficulties with self-management of diet and general physical health. They anecdotally shared of the comorbidity between diabetes and other chronic illnesses. While the focus group participants spoke of the need for greater awareness of available services and increased need for education, the household survey identified that fewer individuals with diabetes locally have attended a class or course on how to manage their diabetes.
- Desity: All four research components pointed to local issues with obesity. The household survey identified that the majority of local adults are overweight or obese as did the secondary data profile. The household survey also revealed that the majority of overweight or obese adults in the area have not been told by their doctor or health care provider that they are obese or overweight. The connection between obesity and chronic illness (e.g. diabetes) was noted multiple times during the focus groups and in the key informant interviews as well. Many suggestions were made to improve accessibility to healthy foods as well as recreational opportunities such as walking paths, community parks, etc.
- > Smoking: Lung cancer incidence rates and mortality rates are much higher in the hospital's service area than statewide and nationally. The household survey also revealed that the percentage of "every day" smokers locally is above what is seen nationally. Chewing tobacco rates for the hospital's service area exceed state and national rates.
- Suicide: The suicide rate in DeSoto County is higher than statewide and nationally. This is true for White residents in the county. While no gender statistics are available for the suicide rate, the household survey noted that females are more likely to report poor mental health days than area males.
- Women's health: Several of the women's health statistics are alarming, particularly given the greater socioeconomic indicators for DeSoto County. The household survey revealed that significantly fewer women have ever had a mammogram and the secondary data revealed that expecting mothers are less likely to receive prenatal care in the first trimester. While breast cancer incidence rates are lower than statewide and nationally, the mortality rates are higher for breast cancer.

PRIORITIZATION OF COMMUNITY HEALTH NEEDS

On February 25, 2013, 14 individuals from Baptist Memorial Health Care gathered to review the results of the CHNA. The goal of the meeting was to discuss and prioritize key findings from the CHNA. Baptist Memorial Health Care aimed to create system-wide priorities and set the stage for the development of each system hospital's Implementation Strategy.

The objectives of the half-day strategic planning session were to:

- Provide an overview of recently compiled community health data and highlight key research findings
- Initiate discussions around key health issues and prioritize needs based on select criteria
- Brainstorm goals and objectives to guide Baptist Memorial Health Care Hospitals' Implementation Plans
- Examine Baptist Memorial Health Care's role in addressing community health priorities

Prioritization Process

The meeting began with a research overview presented by Holleran Consulting. The presentation covered the purpose of the study, the research methodologies, and the key findings. Following the research overview, Holleran staff facilitated large group discussion to identify a "Master List of Needs" based the CHNA research and participant's knowledge of community issues. The following list was developed:

- Obesity & Related Chronic Conditions
- Access to Care
- Cardiovascular Health
- Diabetes
- Maternal and Women's Health
- Cancer
- Smoking
- Respiratory Disease
- Suicide
- Caregiver Needs
- Palliative Care

- Senior Health
- Services for Disabled Individuals
- Mental Health
- Substance/Alcohol Abuse
- Alzheimer's Disease
- Stress
- Health Literacy
- Nutrition
- Physical Activity
- Domestic Violence/Child Abuse
- Prenatal Care

The group discussed the inter-relationship of needs and special populations within the community. Social determinants of health, including education, poverty, access to care, and social norms were considered to better understand the issues. Participants worked to consolidate the Master List by identifying overlapping issues, root causes of health, and the types of strategies which would be employed to address the needs. The Master List was consolidated to reflect the following cross-cutting community health issues:

- Obesity & Related Chronic Conditions
- Access to Care & Preventive Health Education (Health Literacy, Nutrition, Physical Activity, Smoking)
- Diabetes
- Cardiovascular Disease
- Cancer (lung cancer)
- Maternal and Women's Health (Prenatal Care)
- Caregiver Needs (Palliative Care, Seniors, Disabled)
- Mental Health (Substance/Alcohol Abuse, Alzheimer's Disease, Stress)

Determination of Priority Areas

To determine community health priorities, participants were provided with information regarding the prioritization process, criteria to consider when evaluating key areas of focus, and other aspects of health improvement planning, such as goal setting and developing strategies and measures.

Holleran staff facilitated an open group discussion among attendees. The following criteria were used to identify the most pressing needs in the community:

- Scope of Issue (How many people are impacted?)
- Severity of Issue (What will happen if the issue is not addressed?)
- Ability to Impact the Issue (Are health and human services providers able to impact the need?)

Using these criteria and an understanding of the relationships between the needs and cross-cutting strategies, the participants agreed upon the following "Prioritized List of Needs:"

Prioritized List of Community Needs:

- Healthy Lifestyle Choices (Prevention & Education, Chronic Disease Prevention)
- Cancer
- Maternal and Women's Health (with a focus on Prenatal Care)
- Mental Health (with a focus on Caregivers, Alzheimer's Disease)

The group saw Access to Care as an overarching issue in delivering health care, managing chronic conditions, and providing preventative care and education. As such, it was agreed that strategies to address each of the prioritized needs would include elements to break down barriers to accessing care for residents.

IMPLEMENTATION STRATEGY

In support of the 2012-13 Community Health Needs Assessment, and ongoing community benefit initiatives, Baptist Memorial Hospital-DeSoto developed an Implementation Strategy to guide community health improvement efforts and measure impact. The goals and objectives for each priority area are listed below. The full implementation strategy was developed and will be available on the website.

Healthy Lifestyle Choices

Recognizing the connection between Diabetes, Cardiovascular Disease, and other chronic conditions to healthy lifestyle choices, Baptist Memorial Hospital-DeSoto will seek to reduce these chronic conditions by focusing education and awareness on promoting healthy eating and physical activity. A reduction in chronic disease rates will likely not be seen in the initial three-year cycle, however, Baptist Memorial Hospital-DeSoto expects that success in increasing awareness of the relationship between healthy lifestyle choices and disease will impact the number of residents at risk for or diagnosed with Diabetes, Cardiovascular Disease, and other chronic conditions in the future.

GOAL: Reduce risk factors for chronic disease and improve management of chronic disease through healthy lifestyle choices.

OBJECTIVES:

- Provide education about healthy lifestyle choices.
- Increase residents' awareness of relationship between healthy lifestyle and chronic disease.
- Reduce prevalence of overweight and obesity for those at risk or diagnosed with chronic conditions.
- Decrease readmissions for chronic disease management.

Cancer

With the support of the Baptist Cancer Center, Baptist Memorial Hospital-DeSoto will seek to educate residents about the risk factors for Cancer and early detection, with the goal of improving Cancer mortality rates and quality of life for patients with Cancer.

GOAL: Provide early detection and treatment to reduce Cancer mortality rates and improve quality of life for patients living with Cancer.

OBJECTIVES:

- Invest in newest technologies for detection and care of Cancer.
- Increase community awareness of signs of Cancer and early detection.
- Improve availability of Cancer screenings and services.
- Provide free or reduced cost screenings and services.

Maternal & Women's Health

Improving outcomes for babies starts by ensuring pregnant mothers have access to early prenatal care and begin to make healthy lifestyle choices during pregnancy and continue healthy behaviors after giving birth.

GOAL: Promote prenatal wellness to improve outcomes for mother and child.

OBJECTIVES:

- Reduce low birth weight/premature birth
- Reduce infant mortality rates
- Improve healthy lifestyle choices for pregnant mothers

Mental Health

Recognizing the relationship between mental health and optimal physical health for patients and their caregivers, Baptist Memorial Hospital-DeSoto will aim to help residents identify the signs of dementia and/or Alzheimer's disease and provide support for caregivers.

GOAL: Increase early detection of dementia and provide support services for residents with dementia and/or Alzheimer's and their caregivers.

OBJECTIVES:

- Help residents identify early signs of dementia/Alzheimer's Disease.
- Promote support services for residents with dementia and/or Alzheimer's and their caregivers.

DOCUMENTATION

The CHNA Summary Report was posted on the hospital's website in September 2013 to ensure it was widely available to the community. The hospital's Board of Directors will review and adopt an Implementation Strategy and it will be available on the website.